# Medical Insurance Tutorial

WE KNOW IT'S CONFUSING... THIS WILL HELP!

## Registration Checklist

If you are using your own insurance, you will need to **WAIVE** out of the Union insurance through Wellfleet.

When you select the insurance step on your registration checklist, a question will appear asking if you have your own insurance.


Once you select yes, a blue button will appear "CLICK TO SUBMIT" that will take you to the Wellfleet website.

## Wellfleet

Once the link takes you to the website, you are going to search Union College in the 'Search Your School' section.

After finding Union College, this page will appear and you can select the WAIVE option.

\*The view on a phone or computer looks different but the steps are the same.



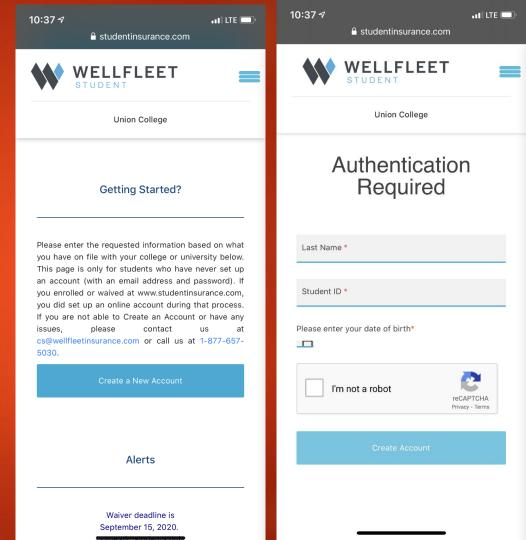
🖬 LTE 🔲

# Creating an Account

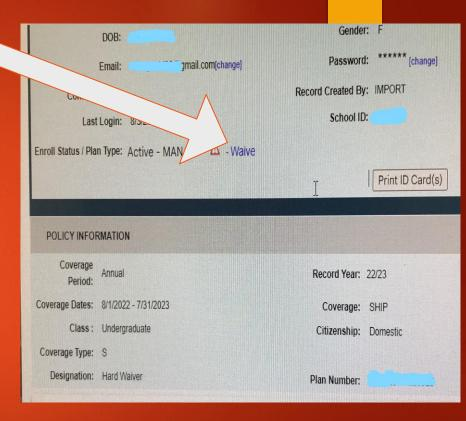
Once you've selected the waive option, you can either log into your account or create a new one.

When you create a new account, you will type in you last name and student ID followed by your date of birth.

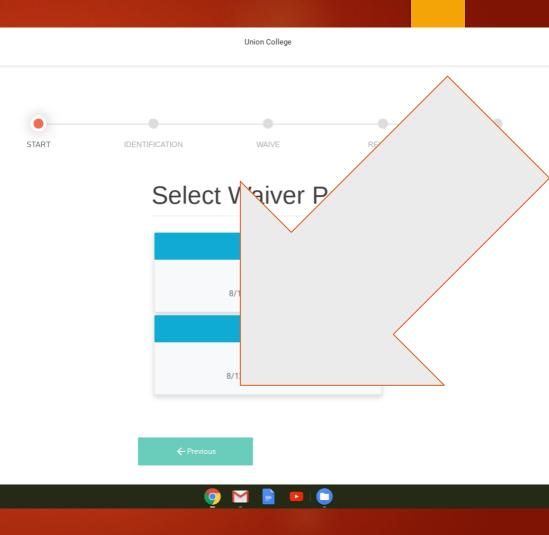
If you can't remember your log-in from last year, it's no problem to just create a new account!



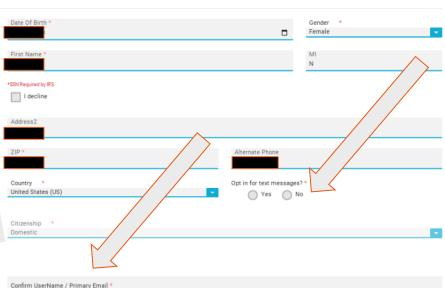
## Click the tiny, blue WAIVE button.



Select ANNUAL since you are waiving out of Wellfleet insurance for the full school year.



## Check that all your personal information is correct! You'll need to choose if you want to receive text messages and confirm your email address before clicking NEXT. Pri jay



### Ident Profile



Union College Waiving for Annual 🛱 8/1/2020 - 7/31/2021

Alternate Email

#### WAIVE

## Notice

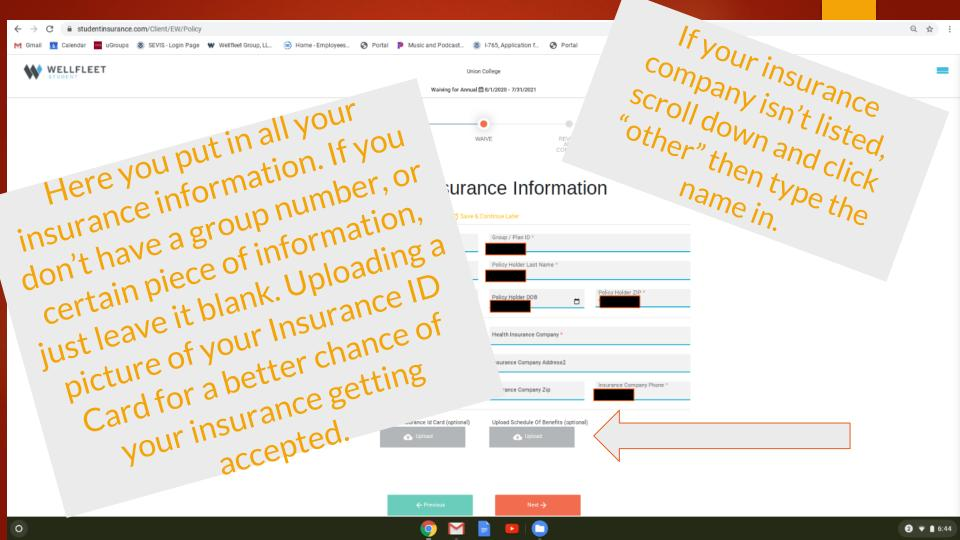
#### Save & Continue Later

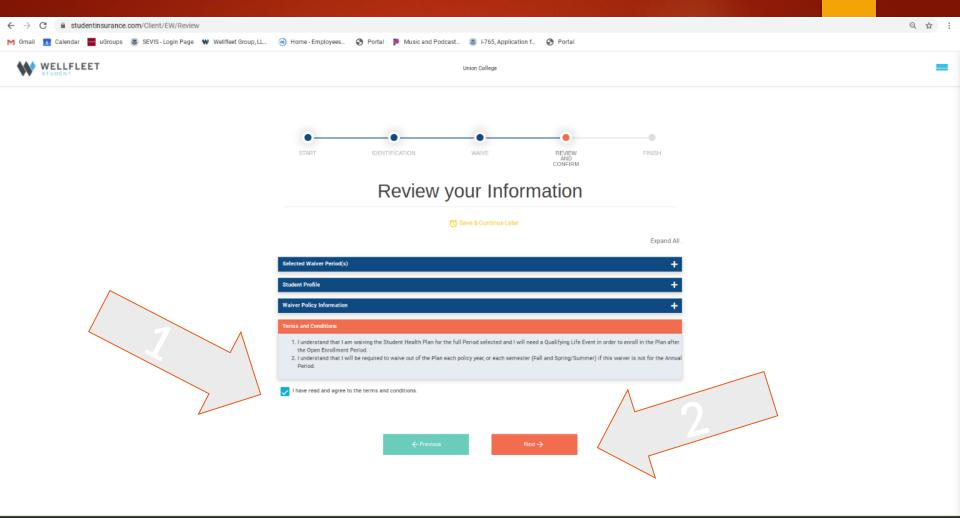
We have detected you have an active enrollment record. By continuing, this will switch that record to a waiver and, if approved, your enrollment will be terminated.

This sounds suspicious, but your enrollment in Wellfleet insurance will be terminated, nothing else!

– Previous

Next  $\rightarrow$ 







🕙 Portal 👂 Music and Podcast... 💿 I-765, Application f... 🔇 Portal

Union College

Home -

### ↓ If your waiver is APPROVED:

- The Registration Checklist step will be cleared automatically within 24 hours.
- If your waiver is PENDING:
  - You will hear back from Wellfleet in 3 - 4 days to say if you are denied or approved. If approved your step will clear automatically, if denied please contact Kim LeeWong in the Student Life Office to figure out why.
- ↓ If your waiver is DENIED:
  - Contact Kim LeeWong, in the

Your Confirmation number is: W925-1872187 FINISH

Your waiver is **PENDING** 

# Please keep this waiver confirmation number for your records. You will also receive an email confirming your waiver status.

Print and save this information.



## A Few Reminders!

- We accept most insurance companies and programs.
- Any students who have not completed this step by August
  25th will automatically be enrolled and charged \$1,808
  Annual Coverage of Wellfleet Insurance.
- International Students must have International Coverage to waive out of Wellfleet and should send a copy of their insurance card/proof of coverage letter to Kim LeeWong at Kim.LeeWong@ucollege.edu
- Contact Student Life with any questions!
  - studentlife@ucollege.edu
  - ♦ 402-486-2507